

Quick Reference Guide

VarioRec 6 Radio Receiver





Warning

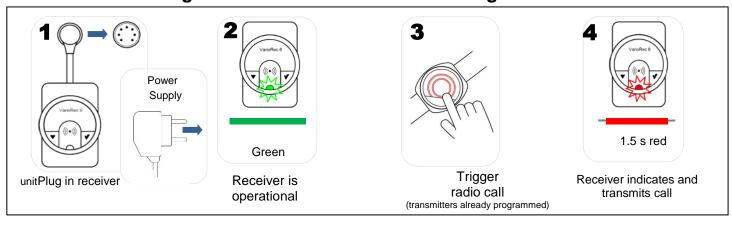
The use of a call device does not release supervisors from the obligation to supervise the persons supported by such a

This system is radio-based and must therefore not be used for monitoring purposes if life-threatening conditions are foreseeable. This quick reference guide does not release the user from the obligation to read and understand the contents of the complete Variorec6 manual LE243, available on www.lehmannweb.de

Note: In this quick reference guide the "VarioRec6 radio receiver" is referred to as "radio receiver" or "receiver".

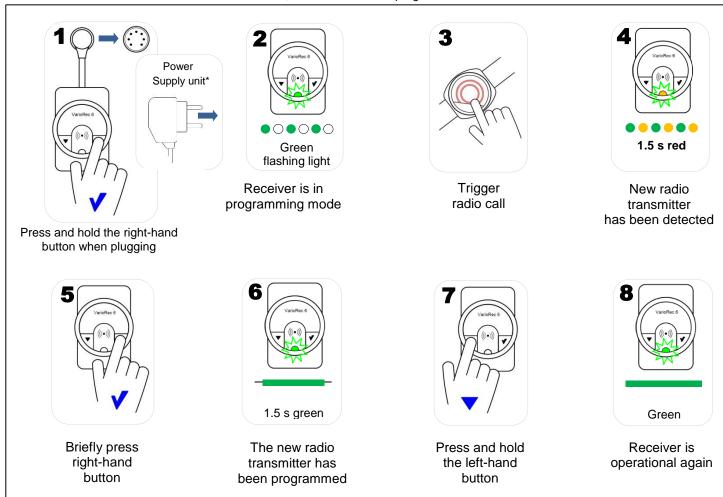
This guick reference guide describes only the basic functions. It does not cover failures.

Starting the Radio Receiver and Receiving a Radio Call



Programming a Radio Transmitter

Before a radio receiver can detect a radio transmitter, the latter has to be programmed in the radio receiver.



^{*}Press the right button while connecting the power supply unit.

Nurse call technologies and personal transmitter technologies

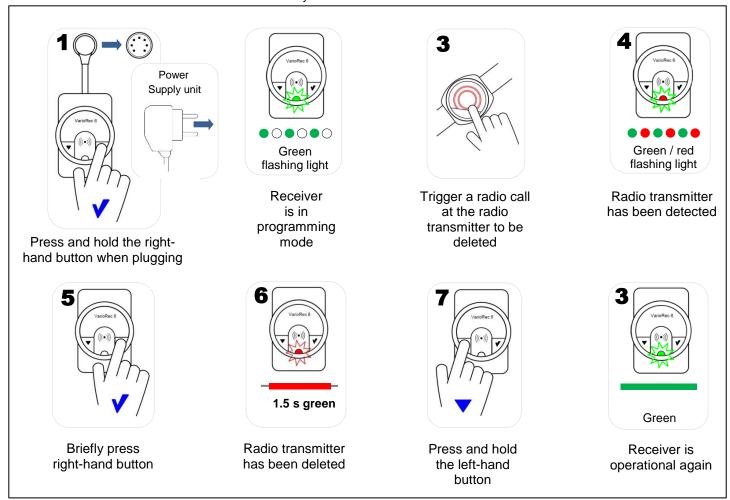
Quick Reference Guide

VarioRec 6 Radio Receiver



Deleting a Radio Transmitter

A radio receiver ceases to detect a radio transmitter only after the latter has been deleted from the radio receiver.



Radio Receiver Messages

Important: These messages occur only in the operating state and indicate a fault / error. Acknowledge deletion of the message. Please consult the complete manual LE 243 for detailed information on the respective message

Message	Flash sequence	Measure	Acknowledge signal message	
Transmitter battery low	Red flashing light	Change radio transmitter battery	Variable 8	Briefly press left- or right-
No daily message	Green flashing	Check radio transmitter		hand button
Vital message		Looking for reason of		
missing	Green/orange flashing	missing message		
Reception blockage	Orange flashing	Check for sources of radio	The message has been	Variables 6
System error	Green/red flashing	Error in radio receiver or in the connection	deleted, receiver is operational again	
Static call	Static light	Turn back the receiver	-,	grün

Phone.: +49 2208 9492 0

LE235 V1.09 Page 2 von 2